





Children's Books and Hands-on Activities: A Symbiotic Relationship


Kevin Kurtz
Children's Author and Educator




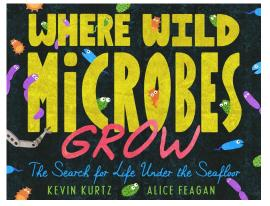







































My Background
















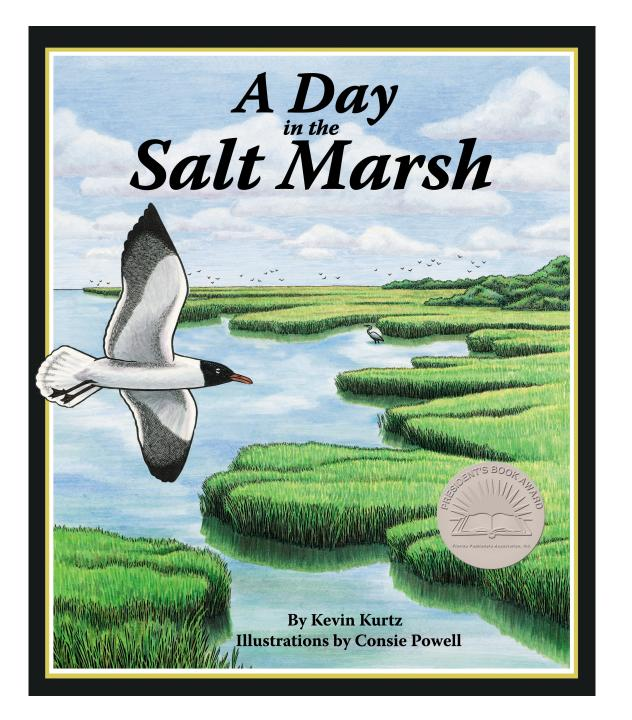












Teaching and Learning Science

AIN. ticle. e·lec·tro·mag·ne· (i lek trō mag' na " sitive charge. of the relationship cur-rent (i lek' trik kûr' ənt) noun and electricity. a movement of electric charges in a e-lec-tron (i lek' tro ctor. charged parti force (i lek' trik fôrs) noun particles +1 ection or repulsion of two objects heir electric charges.

Science felt like learning a foreign language

INGREDIENTS

24 medium-size quahog clams, usually rated "top neck" or "cherrystone," rinsed

1 tablespoon unsalted butter

1/4 pound slab bacon or salt pork, diced

2 leeks, tops removed, halved and cleaned, then sliced into half moons

3 large Yukon Gold potatoes, cubed

1/2 cup dry white wine

3 sprigs thyme

1 bay leaf

2 cups cream

PREPARATION

Step 1

Put the clams in a large, heavy Dutch oven, add about 4 cups water, then set over medium-high heat. Cover, and cook until clams have opened, approximately 10 to 15 minutes. (Clams that fail to open after 15 to 20 minutes should be discarded.) Strain clam broth through a sieve lined with cheesecloth or doubled-up paper towels, and set aside. Remove clams from shells, and set aside as well.

Step 2

Rinse out the pot, and return it to the stove. Add butter, and turn heat to medium-low. Add bacon or salt pork, and cook, stirring occasionally, until the fat has rendered and the pork has started to brown, approximately 5 to 7 minutes. Use a slotted spoon to remove pork from fat, and set aside.

Materials

Per group:

3 different colored Starburst candies piece(s) of aluminum foil small aluminum pie pans hot plate tongs heat protecting gloves

kitchen scissors (or something to cut the Starburst with)

For Part 2: rock samples

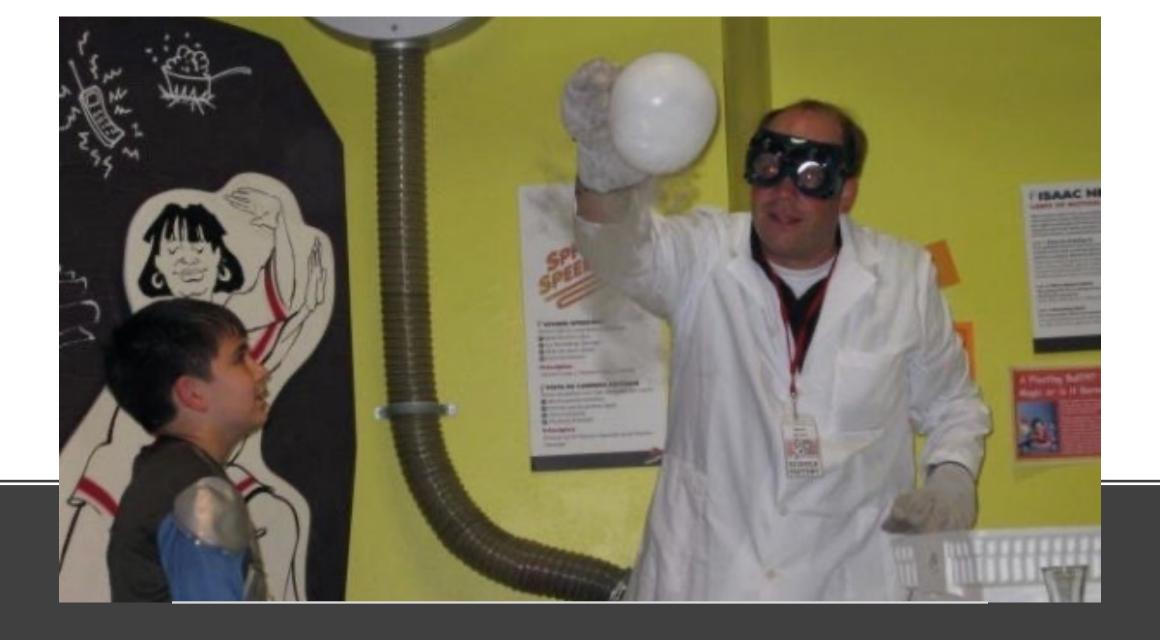
Procedure- Part 1

- Take 3 different colored Starbursts and cut them into as many small pieces as you can. These small pieces are called **sediment**. Draw/write your observations in the **sediments** box on the rock cycle diagram.
- 2. Pour one color layer of sediment onto your aluminum foil; spread it out to form a flat layer (but keep the pieces near/next to each other). Pour another color layer of sediment on top of the previous layer, and then repeat with your last color. Gently push the pieces of sediment together so they all form into one large piece. Draw what you observe in the sedimentary rock box on the rock cycle diagram.
- 3. Fold the foil over the top of the layers of sedimentary rock, wrapping it like a birthday gift.


 Warm the package in your hands for ~3 minutes; press down on it as much as you can. You are

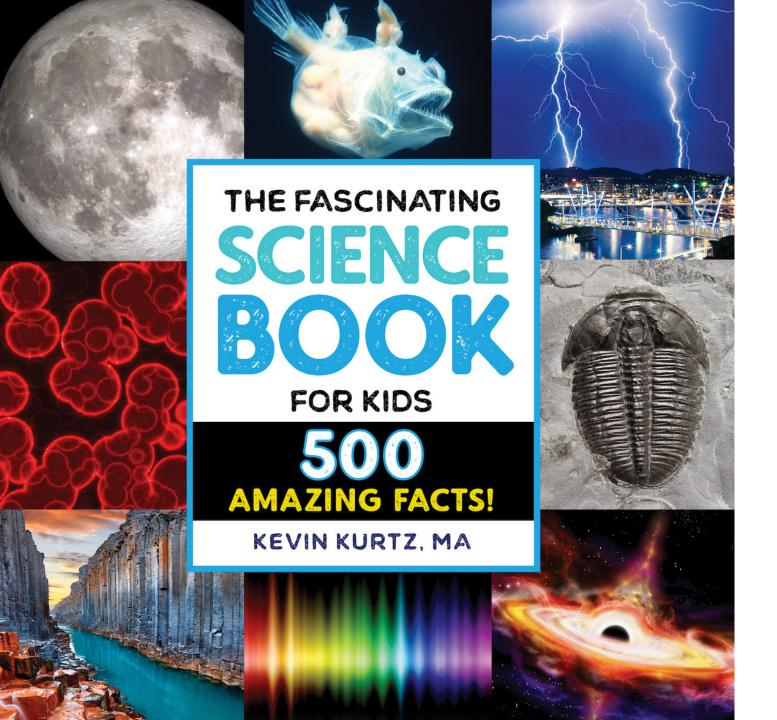
Labs felt like reading recipes





Kids like facts





Kids like facts










Facts + Experience = Meaning





Facts + Experience = Engagement


Teachers have a hard job


Field Trips











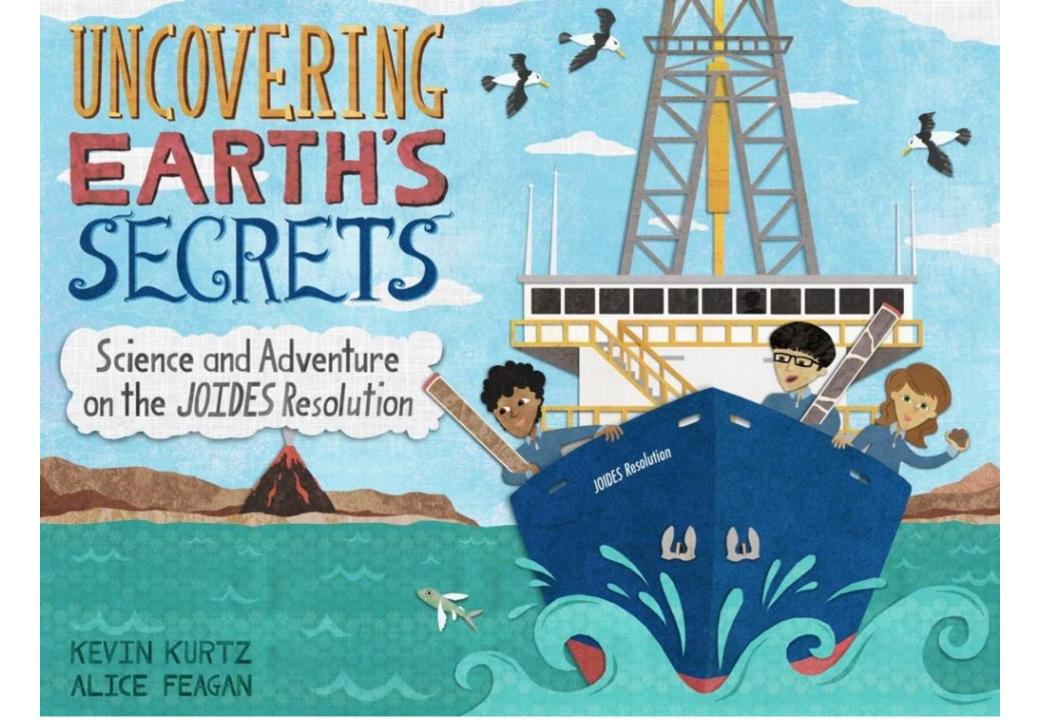


Providing Examples of Science Concepts






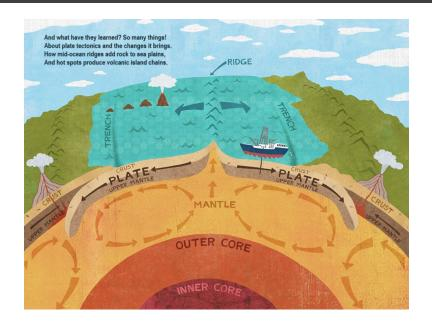
Introductions to Units of Study

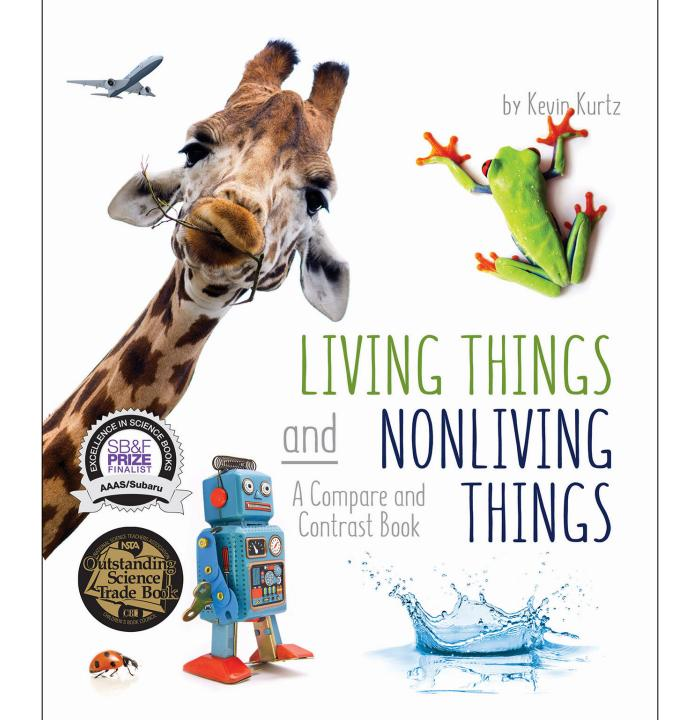



























... while some living things cannot.

Breathe.



Drink Water.

But if something does ALL these things, then it is probably a living thing.



Take energy and nutrients from its environment.

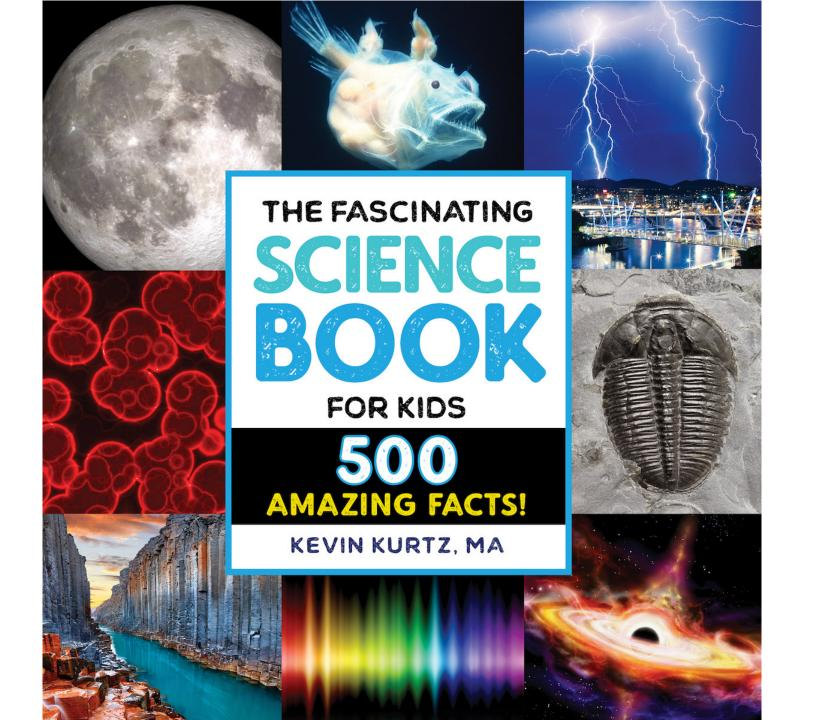


Reproduce.



Grow and change.

Fun Facts to Spark Curiosity



H-OH!

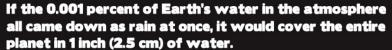
WATER is a colorless liquid made of hydrogen and oxygen.

EARTH'S OCEAN **HOLDS 97 PERCENT** OF ALL THE WATER ON THE PLANET.

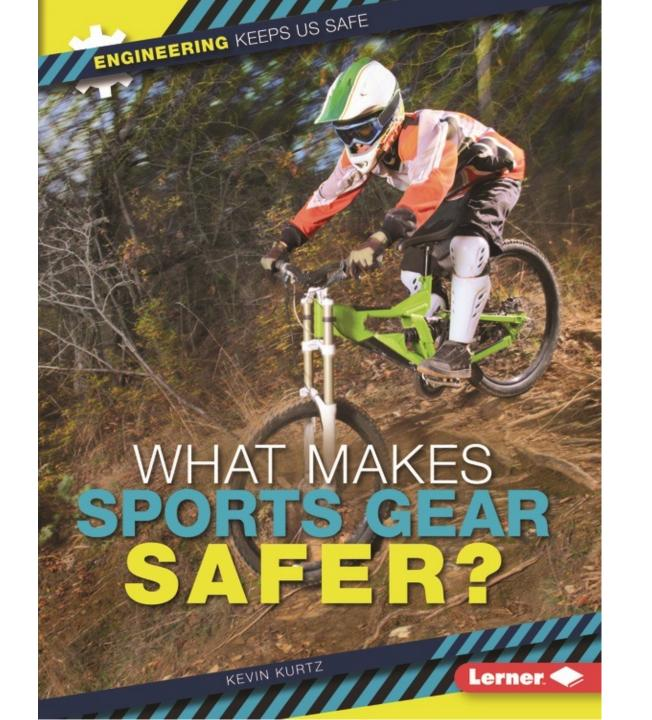
All the water on Earth has been recycling for billions of years. That means water you have drunk may have once been drunk by a Tyrannosaurus rex or Marie Curie.

> Water is attracted to static electricity. If you hold a staticky balloon near a trickle of water, the water will bend toward the balloon.





Making Connections



SHIELD YOUR BODY / PADS AND MITTE

SMART PADS

Athletes in some sports wear pads to protect their knees and shins. Some new pads in soccer, mountain biking, and other sports use "smart" padding. This padding stays soft when the athlete is moving. When something hits the pad, the padding immediately hardens. When the smart pad turns solid, the hard pad spreads the impact energy over a larger area of the body. Once the impact is over, the padding softens again.

Smart pads work like oobleck. If you have ever mixed cornstarch and water together, then you have made oobleck. When oobleck is in a bowl, it acts like a liquid. When oobleck is squeezed, it immediately feels hard like a solid. Smart pads and oobleck are non-Newtonian fluids. A non-

Newtonian fluid stays soft like a liquid until it feels pressure from an impact or squeezing. Then the fluid immediately turns into a hard solid.

Scientists are still trying to figure out why this happens. One theory is the rapid change in pressure makes all the fluid particles suddenly move very quickly. This basically causes a traffic jam. Then the particles cannot move at all. This makes them act like a solid. They stay a solid until the pressure stops.



Kids play with oobleck, which hardens and softens as smart pads do.

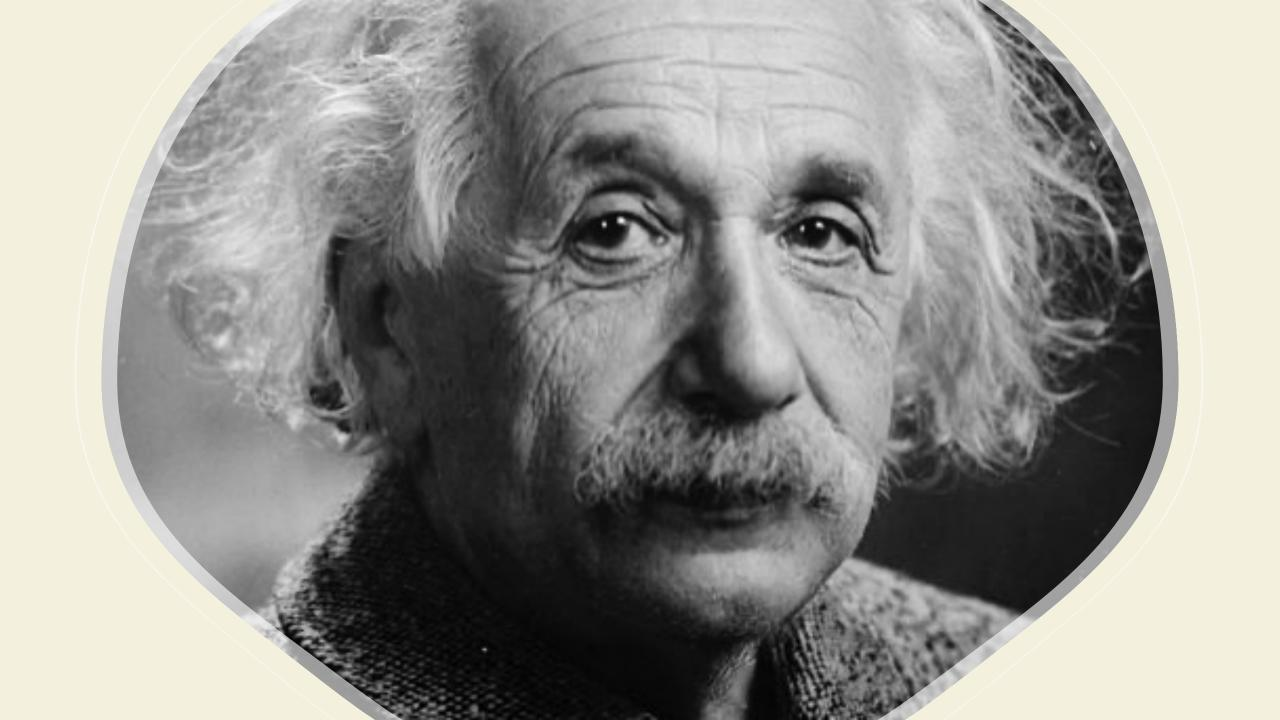
111111 KEEPING A BOTTLE FROM BREAKING

Smart padding is used in soccer shin guards. To show how they work, a shin guard manufacturer wrapped a smart shin guard around a glass bottle. He then dropped a bowling ball on the bottle. When the bowling ball hit the shin guard, the padding immediately hardened and the bottle didn't break.



Chapter 8

What is Science Really?





















Where do you find good nonfiction books?



NSTA Recommends: https://www.nsta.org/recommends/
AAAS/Subaru SB&F Prize for Excellence in Science Books: https://www.sbfprize.org



www.kevkurtz.com